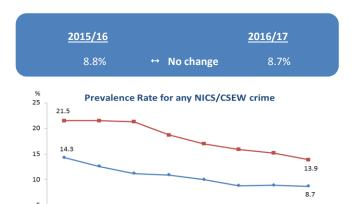
## **Experience of Crime:**



# Findings from the 2016/17 Northern Ireland Crime Survey (NICS)


#### **NICS Prevalence Rate**

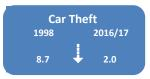


2009/10 2010/11 2011/12 2012/13 2013/14 2014/15 2015/16 2016/17


——Any NICS crime ——Any CSEW crime


#### NICS 1998 and 2016/17 Prevalence rates





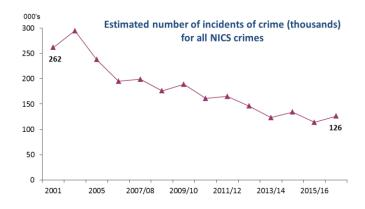
0

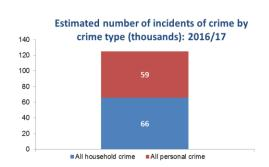




This compares the 2016/17 figures with the 1998 figures which was the first year that the measures were reported.

#### Estimated number of incidents of crime





### Crime reporting rates in Northern Ireland 2016/17

In terms of all NICS 2016/17 crime, results suggest that 41% were reported to the police.



'too trivial/no loss/police would not/could not have done anything' was the most common reason for not reporting a crime to the police (71%)